

### Community VOICE

Keeping You and Your Community Informed



Serving: Serving: Calmar, Thorsby, Sunnybrook, Warburg, Breton, Winfield, Alder Flats, Buck Lake, Devon, Leduc & Drayton Valley

**December 20, 2016** 

# Merry CHRISTMAS

AND HAPPY NEW YEAR

# Warmest Wishes to Our Readers

As we open the page to another holiday season, we're reminded of how lucky we are to be a part of this fine community. Thank you for your support and trust in us. We wish you all the best!

The Community Voice

Page 2 Community Voice December 20, 2016



PUBLISHED WEEKLY (Zone 1 & 2) AND BIWEEKLY (Zone 3)

### E.J. Lewchuck & Associates Ltd.

45C South Avenue Box 3595 Spruce Grove, AB T7X 3A8

### SALES

Elaine Lewchuck Ashley Cazac

### TELEPHONE:

Classifieds 962-9229 Advertisina 962-9228 Fax 962-1021

### E-MAIL:

sales@com-voice.com news@com-voice.com

### THEFT OF KYMCO ATV

Submitted by Thorsby/ **Breton RCMP** 

Thorsby, Alberta - In the early morning hours of Sunday



November 27th 2016 at a residence on Range Road 280 near HWY 616, the padlocks on a Sea-Can type storage container were forced open and a Ky-

> mco 700I ATV taken from within. This ATV is distinctive due to its paint scheme and wheels, as seen in the attached photos. The ATV had no licence plate but does bear the

VIN #RFBLAW458DB170106. Thorsby RCMP seek the assistance of the public and ask that anyone with information regarding this incident contact the Thorsby RCMP Detachment at 780-789-3951.

If you wish to remain anonymous call Crime Stoppers at 1-800-222-8477 (TIPS). You will not be asked to reveal your identity and Crime Stoppers does not subscribe to Call Display, Call Trace, or record any phone calls. If your information leads to an arrest you may be eligible for a cash reward.



### Top Ten Things To Say About

A Christmas Gift You Don't Like 10. Hey! There's a gift! 4. I love it - but I fear the jealousy it will inspire.

- 9. Well, well, well 8. Boy, if I had not recently
- shot up 4 sizes that would've fit. 7. This is perfect for wearing
- around the basement. 6. Gosh, I hope this never catches fire! It is fire season though. There are lots of unexplained fires. 5. If the dog buries it, I'll be

say about a Christmas gift you don't like:

1. 'I really don't deserve this

3. Sadly, tomorrow I enter the

2. To think - I got this the year

I vowed to give all my gifts to

And the Number One Thing to

Federal Witness Protection

Program.

charity.

**Hear what** you've been missing...







Full Hearing Assessments

**HOURS OF OPERATION: 9am - 5pm Weekdays** 

3rd party billing (AADL, WCB, DVA, FCH) • Personal 0% Financing if Needed For The Latest Technology In Hearing Aids & Assisted Living Device Stop By & See Dawn #220-70 McLeod Ave - Westland Market Mall. Spruce Grove

December 20, 2016 Community Voice Page 3

# RCMP CONTINUE TO SEEK ASSISTANCE IN IDENTIFYING SEX ASSAULT SUSPECT

Submitted by Leduc RCMP

Leduc, Alberta – Leduc RCMP are continuing to investigate a sexual assault which occurred on December 31, 2015 in Leduc and was reported February 23, 2016.

Although the RCMP have received some tips, the investigation remains unsolved. The RCMP hope that this release may trigger someone with information to come forward. A composite sketch of the suspect male is attached.

If you have information about this investigation, please call the Leduc RCMP at 780-908-7200 or call your local police detachment. If you want to remain anonymous, you can contact Crime Stoppers by phone at 1-800-222-8477 (TIPS), by

internet at www.tipsubmit.com, or by SMS.

Background: Leduc RCMP investigate sexual assault

Leduc, Alberta - On December 31, 2015, at approx. 11:30PM, a female was sexually assaulted by an unknown male near the railway tracks on Rollyview Road and 50 Street. The incident was not reported until February 23rd, 2016.

The assailant is described as a:

- · Caucasian male
- 16-21 yrs. old, dark coloured long hair, parted from left to right.
- "dots" on lower part of face which may have been slight acne scarring.
- Male also had a small scar on his upper left lip. This scar appeared to correspond with the crooked canine tooth, also in the upper left hand side

• Brown eyes

Investigators are urging anyone to identify the suspect in the sketch. If you have any information regarding the identity of the suspect responsible, contact Leduc RCMP at 780-908-7200 or Crime Stoppers at 1-888-222-8477.



### Dreaming of a Green Christmas

Christmas is coming, and we hope you're on course for a great holiday season!
May your days be merry and bright, and your New Year happy and healthy.

Thanks for spending time with us in 2016. We appreciate you!

Merry Christmas from Management & Staff at

### Big Tee olf Resor





### Breton Family Dining Steak & Pizza is having a Christmas Buffet

Saturday, December 17<sup>th</sup>, 2016 from 3:00pm - 7:00pm All you can eat & drink - dessert included.

Restaurant will be open 3:00pm - 7:00pm ONLY. (No Menu or Takeout for this day)

Book your Catering Now! • Breton, AB • (780) 696-6966 WINTER HOURS: Mon to Fri 9:00am-8:00pm | Sat 10:00am-8:00pm | Closed Sundays

Page 4 Community Voice December 20, 2016

# TOXIC OPIOID CARFENTANIL LINKED TO 15 DEATHS

### Submitted by Government of Alberta

Alberta's Chief Medical Officer of Health, Dr. Karen Grimsrud, and Acting Chief Medical Examiner Dr. Elizabeth Brooks-Lim are notifying the public that the toxic opioid carfentanil is still circulating in our province and has been linked to 15 drug overdose deaths.

Fourteen of those 15 deaths occurred between September and the end of November.

"I am deeply concerned about

the increasing number of deaths associated with carfentanil. It's possible these individuals were not aware they were taking it. Albertans need to know that carfentanil is here – in Alberta cities and towns – and that it's an extremely dangerous and deadly opioid. Even the smallest trace can be lethal." - Dr. Karen Grimsrud, Chief Medical Officer of Health

"The increasing number of deaths due to this dangerous drug is concerning to us, and we will continue to work closely with our health partners, as part of sharing information and raising awareness of opioids misuse. The Alberta Office of the Chief Medical Examiner is one of only a very small number of toxicology laboratories in Canada that is able to positively identify carfentanil in human blood." - Dr. Elizabeth Brooks-Lim, Acting Chief Medical Examiner

Alberta remains focused on harm reduction as it moves forward with a co-ordinated and collaborative provincial response to the opioid crisis. When combined with prevention, treatment and enforcement, a broad spectrum of harm reduction approaches will help decrease harmful consequences of drug use to keep people alive.

If you are using these types of drugs:

- Don't use them alone and make sure you are near someone who can call for help.
- Don't mix them with other drugs or alcohol.
- It you suspect someone is overdosing, don't wait. Dial 911 right away.
- Carry a naloxone kit. Know how to use it to save someone's life. Make sure your buddy knows how to use it to save yours. Naloxone is a temporary fix you still need to call 911.
- Most importantly, know there are resources available to help you whether you are using drugs for the first time or have used them frequently.
- If you're concerned about your own or someone else's use of illicit drugs, call the Addiction Helpline (24 hours a day, seven days a week) at 1-866-332-2322, or Health Link at 811.

Provincial response to opioid

- Working closely with other Alberta government ministries, health experts, community groups, parent advocates, law enforcement and the medical community, the Chief Medical Officer of Health is leading a collaborative and co-ordinated provincial response, focused on four key areas:
- 1. Improving the collection and publishing of data to better target interventions
- 2. Expanding access to opioid replacement therapy.
- 3. Funding community agencies to assess the need for supervised consumption services.





**Continued on Page 5** 

December 20, 2016 Community Voice Page 5

### **Toxic Opioid Carfentanil Linked To 15 Deaths**

### **Continued From Page 4**

- 4. Promoting appropriate opioid prescribing and implementing new tools to prevent prescription drug misuse, in partnership with the College of Physicians and Surgeons of Alberta.
- Publicly funded takehome naloxone kits are available at more than 900 registered sites, including community pharmacies.
- A new public awareness social-media campaign has been rolled out. It explains how to use naloxone to prevent overdose deaths and on where people can get naloxone free of charge.
- Grant funding is being provided to Access to Medically Supervised Injection Services Edmonton to support community engagement and the development of an application for a federal exemption to offer su-

pervised consumption services in Edmonton's inner city.

• The province has invested \$3 million over the next three years for an opioid dependency treatment (ODT) expansion project. Work is under way to increase access to opioid

replacement therapy in Alberta Health Services ODT clinics.


• The province has provided "Proceeds of Crime" grants totalling \$240,000 to police and their community partners to raise awareness of the dangers of fentanyl and other


illicit drugs.

 Legislation will come into effect in January 2017 to regulate pill presses to enhance enforcement for illicit fentanyl manufacturing.











Page 6 Community Voice December 20, 2016



# Seasoft's Greetings Sending you and yours a flurry of well wishes at the holidays and all year round. Thank you for your patronage! from The Council & Staff Village of Warburg Warburg, AB 848-2841

### **FATAL COLLISION**

**RCMP** 

Submitted by Thorsby/Breton

RCMP File 2016-1565016

Breton, AB – On November 26, 2016 at 8 p.m. the Thorsby/Breton RCMP, Brazeau County Fire Services, and EMS responded to a single vehicle collision on Highway 39 and Range Road 52 near Breton, Alberta.

A late model Ford pick-up had lost control and rolled into a guard rail.


On arrival it was discovered an 8 year old child had succumbed to her injuries as a result of the

collision. The female driver also had significant injuries and was transported to an Edmonton area hospital for treatment.

With the assistance of the RCMP Collision analyst, the collision remains under investigation by the Thorsby/Breton RCMP. It is unknown at this time if alcohol or weather were factors in this collision.

Should anyone have any information regarding this investigation, please call the Thorsby/Breton RCMP Detachment, or Crimestoppers at 1-800-222-TIPS (8477).







December 20, 2016 Community Voice Page 7

# SHOPLIFTING AT SHOPPER'S DRUG MART BEAUMONT - ASSIST TO IDENTIFY

Submitted Beaumont

by

RCMP

Beaumont, AB - On November 12th, 2016 at approximately







6:30 p.m. two unidentified Caucasian men entered the Beaumont Shoppers Drug Mart at 6302 50th Street and stole several men and women's fragrances from the cosmetics section. The suspects were described as follows:

Suspect # 1: Caucasian male, approximately 5'10-5'11, wearing long sleeve light grey sweater, blue jeans and baseball cap, and grey shoes.

Suspect # 2: Caucasian male, Approximately 5'10-5'11, dirty blonde hair, wearing black down-filled type coat, black pants, and grey shoes.

Anyone with information regarding the identity of the two suspects is asked to contact the Beaumont RCMP at 780 929-7410 or to remain anonymous call Crime Stoppers at 1 800 222-TIPS (8477).







Page 8 Community Voice December 20, 2016

### TWAS THE NIGHT BEFORE CHRISTMAS

By Clement Moore

Twas the night before Christmas, when all through the house

Not a creature was stirring, not even a mouse.

The stockings were hung by the chimney with care,

In hopes that St Nicholas soon would be there.

The children were nestled all snug in their beds,

While visions of sugar-plums danced in their heads.

And mamma in her 'kerchief, and I in my cap,

Had just settled our brains for a long winter's nap.

When out on the lawn there arose such a clatter,

I sprang from the bed to see

what was the matter.

Away to the window I flew like a flash.

Tore open the shutters and threw up the sash.

The moon on the breast of the new-fallen snow

Gave the lustre of mid-day to objects below.

When, what to my wondering eyes should appear,

But a miniature sleigh, and eight tinny reindeer.

With a little old driver, so lively and quick,

I knew in a moment it must be St Nick.

More rapid than eagles his coursers they came,

And he whistled, and shouted, and called them by name!

"Now Dasher! now, Dancer! now, Prancer and Vixen!

On, Comet! On, Cupid! on, on Donner and Blitzen!

To the top of the porch! to

the top of the wall!

Now dash away! Dash away! Dash away all!"

As dry leaves that before the wild hurricane fly,

When they meet with an obstacle, mount to the sky.

So up to the house-top the coursers they flew,

With the sleigh full of Toys, and St Nicholas too.

And then, in a twinkling, I heard on the roof

The prancing and pawing of each little hoof.

As I drew in my head, and was turning around,

Down the chimney St Nicholas came with a bound.

He was dressed all in fur, from his head to his foot,

And his clothes were all tarnished with ashes and soot.

A bundle of Toys he had flung on his back,







December 20, 2016 **Community Voice Page 9** 

### **WAS THE NIGHT BEFORE CHRISTMAS**

And he looked like a peddler, just opening his pack.

His eyes-how they twinkled! his dimples how merry!

His cheeks were like roses, his nose like a cherry!

His droll little mouth was drawn up like a bow,

And the beard of his chin was as white as the snow.

The stump of a pipe he held tight in his teeth,

And the smoke it encircled his head like a wreath.

He had a broad face and a little round belly,

That shook when he laughed, like a bowlful of jelly!

He was chubby and plump, a right jolly old elf,

And I laughed when I saw him, in spite of myself!

A wink of his eye and a twist of his head,

Soon gave me to know I had nothing to dread.

He spoke not a word, but went straight to his work,

And filled all the stockings, then turned with a jerk.

And laying his finger aside of his nose,

And giving a nod, up the chimney he rose!

He sprang to his sleigh, to his team gave a whistle,

And away they all flew like the down of a thistle.

But I heard him exclaim, 'ere he drove out of sight,

"Happy Christmas to all, and to all a good-night!"






We're thinking of you, and do you know why? Because we're really grateful for your stopping by! And just one more thing we'd like to say, is have a happy holiday!

Calmar Pharmacy Ltd.

Calmar, AB

(780) 985-3142







How sweet it is to have great friends and castomers like yoa!

We wish you and yours all the best this holiday,

Merry Christmas from Norma & Staff at

### Norma Dee's Kitchen & Coffee Shop

Devon, AB (780) 987-2345

Closed: Christmas, Boxing Day & New Years Day

### THE LAST CHRISTMAS TREE

By Howard D. Fencl

I saw a truck of Christmas trees And each one had a tale,

The driver stood them in a row And put them up for sale.

He strung some twinkly lights And hung a sign up with a nail; "FRESH CHRISTMAS

TREES"
It said in red

"FRESH CHRISTMAS TREES FOR SALE."

He poured himself hot cocoa In a steaming thermos cup,

And snowflakes started falling As a family car pulled up.

A mom, a dad, and one small boy

Who looked no more than three

Jumped out and started searching

For the perfect Christmas tree. The boy marched up and down the rows,

His nose high in the air;

"It smells like Christmas, mom!

"It smells like Christmas everywhere!"

"Let's get the biggest tree we can!

"A tree that's ten miles high!

"A tree to go right through our roof!

"A tree to touch the sky!"

"A tree SO big

"That Santa Claus

"Will stop and stare and say,

"'Now, THAT'S the finest Christmas tree

"'I've seen this Christmas Day!"

It seemed they looked at every tree

At least three million times;

Dad shook them, pinched them, turned them 'round

To find the perfect pine.

"I've found it, mom!

"The Christmas tree I like the best of all!

"It's got a little bare spot,

"But we'll turn that to the wall!"

"We'll put great-grandma's angel

"On top the highest bough!

"Oh, can we buy it?

"Please, mom, PLEASE?!

"Oh, can we buy it NOW?"

"How 'bout some nice hot co-coa?"

Asked the man who owned the lot.

He twisted off the thermos top, "Now, THIS will hit the spot!"

He poured the steaming chocolate

In three tiny paper cups.

They toasted,

"Here's to Christmas!"

And they drank the cocoa up.

"Is this your choice?"

The tree man asked,

"This pine's the best one here!"
The boy seemed sad---

"My daddy says

"The price is just too dear."

"Then, Merry Christmas!"

Said the man, who wrapped the tree in twine,

"It's yours for just one promise "You must keep at Christmas time!"





### THE LAST CHRISTMAS TREE

"On Christmas Eve at bedtime "As you fold your hands to

"Promise in your heart

"To keep the joy of Christmas Day!"

"Now hurry home!

This freezy wind

"Is turning your cheeks pink!

"And ask your dad

"To trim that trunk and give that tree a drink!"

And so it went on All that blustery eve

As the tree man gave Tree upon tree upon tree

To every last person Who came to the lot---

Who toasted with cocoa

In small paper cups, Who promised the promise

Of joy in their hearts---And singing out carols,

Drove off in the dark. And when it was over

One tree stood alone;

But no one was left there To give it a home.

The tree man put on his

Red parka and hood

And dragged the last Christ-mas tree

Out to the woods.

He left the pine right by a stream

In the cold,

So the wood's homeless creatures

Could make it their home.

He smiled as he brushed off

Some snow from his beard,

When out of the thicket

A reindeer appeared.

He scratched that huge reindeer

On top his huge head---

"It looks like we've

"Started up Christmas again!"

"There are miles more to travel,

"And much more to do!

"Let's go home, my friend,

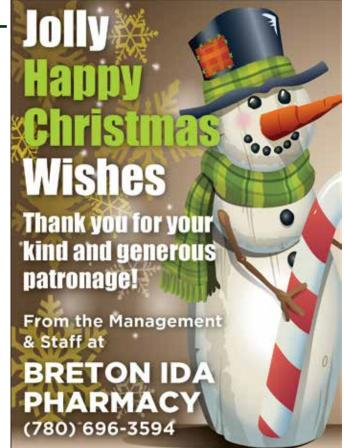
"And get started anew!"

He looked to the sky

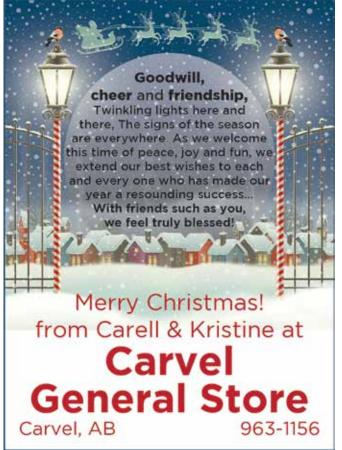
And heard jingle bells sound---And then,

In a twinkling,

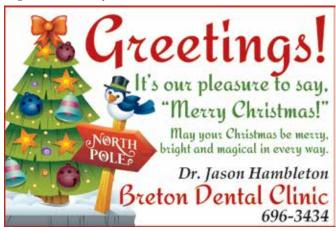
That tree man was gone!







Page 12 Community Voice December 20, 2016





### Make It Merry

THE SPIRIT IS BUILDING AND WE WANT TO SAY, "HAVE A HAPPY HOLIDAY!"

FOR YOUR VALUED SUPPORT AND FRIENDSHIP TOO, WE'RE REALLY GRATEFUL TO ALL OF YOU!

Merry Christmas From the Staff of **DEVON HOME HARDWARE** (780) 987-3325





### MUST BE SANTA

Who's got a beard that's long and white?

Santa's got a beard that's long and white.

Who comes around on a special night?

Santa comes around on a special night.

Special night, beard that's white, Must be Santa must be Santa, Must be Santa, Santa Claus.

Who wears boots and a suit of red?

Santa wears boots and a suit of red.

Who wears a long cap on his head?

Santa wears a long cap on his head.

Cap on head, suit that's red, Special night, beard that's white, Must be Santa must be Santa, Must be Santa, Santa Claus. Who's got a big red cherry nose?

Who's got a big red cherry nose?

Santa's got a big red cherry
nose.

Who laughs this way:

HO HO HO? Santa laughs this way: HO HO HO!
HO HO, cherry nose,
Cap on head, suit that's red,
Special night, beard that's white,
Must be Santa must be Santa,
Must be Santa, Santa Claus.

Who very soon will come our way?

Santa very soon will come our way.

Eight little reindeer pull his sleigh,

Santa's little reindeer pull his sleigh.

Reindeer sleigh, come our way, HO HO, cherry nose, Cap on head, suit that's red, Special night, beard that's white, Must be Santa, must be Santa, Must be Santa, Santa Claus. Dasher, Dancer, Prancer, Vixen, Comet, Cupid, Donner and Blitter.

Reindeer sleigh, come our way, HO HO HO, cherry nose, Cap on head, suit that's red, Special night, beard that's white, Must be Santa, must be Santa, Must be Santa, Santa Claus!



### FROSTY THE **SNOWMAN**

Frosty the snowman was a jolly happy soul,

With a corncob pipe and a button nose.

And two eyes made out of coal. Frosty the snowman is a fairy tale, they say,

He was made of snow but the children

know how he came to life one day.

There must have been some magic in that

Old silk hat they found.

For when they placed it on his head.

He began to dance around. O, Frosty the snowman

Was alive as he could be,

And the children say he could

laugh

And play just the same as you and me.

Thumpetty thump thump, Thumpety thump thump, Look at Frosty go.

Thumpetty thump thump, Thumpety thump thump,

Over the hills of snow. Frosty the snowman knew The sun was hot that day, So he said, "Let's run and we'll have some fun now before I melt away." Down to the village, With a broomstick in his hand, Running here and there all

Around the square saying, Catch me if you can.

He led them down the streets of town

Right to the traffic cop.

And he only paused a moment

He heard him holler "Stop!" For Frosty the snowman Had to hurry on his way, But he waved goodbye saying, "Don't you cry,

I'll be back again some day." Thumpetty thump thump, Thumpety thump thump, Look at Frosty go. Thumpetty thump thump,

Thumpety thump thump, Over the hills of snow.



of the valued quests who have passed through our door this year. It's been our pleasure to serve you, and we look forward to sharing our hospitality with you at the holidays and throughout the new year.

We hope your season is heaped with generous portions of fun, friendship, love, happiness and holiday spirit!

Merry Christmas to you and yours.


from Management & Staff at

### Zambelli's Restaurant

Leduc, AB

980-9669





Page 14 Community Voice December 20, 2016



### DECK THE HALLS

Deck the halls with boughs of holly,

Fa la la la la, la la la la. Tis the season to be jolly, Fa la la la la, la la la la. Refrain

Refrain

Don we now our gay apparel,
Fa la la, la la la, la la la.

Troll the ancient Yule tide carol,
Fa la la la la, la la la la.

See the blazing Yule before us,
Fa la la la la, la la la la.

Strike the harp and join the chorus.
Fa la la la la, la la la la.

(Refrain)

Follow me in merry measure,
Fa la la la la, la la la la.
While I tell of Yule tide treasure,
Fa la la la la, la la la la.
(Refrain)
Fast away the old year passes,
Fa la la la la, la la la la.
Hail the new, ye lads and lasses,
Fa la la la la, la la la la.
(Refrain)
Sing we joyous, all together,
Fa la la la la, la la la la.
Heedless of the wind and weather.

Fa la la la la, la la la la.

### I SAW MOMMY KISSING SANTA CLAUS

I saw Mommy kissing Santa Claus Underneath the mistletoe last night.

She didn't see me creep Down the stairs to have a peep; She thought that I was tucked up

in my bedroom fast asleep.
Then, I saw Mommy tickle Santa

Claus

Underneath his beard so snowy white;

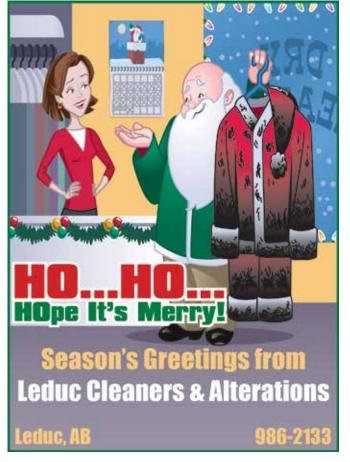
Oh, what a laugh it would have been

If Daddy had only seen

Mommy kissing Santa Claus last









Having customers like you fills us up ... with cheer! We really appreciate

Merry Christmas from Tracy & Staff at

your stopping here.

### Breton Esso

Breton, AB 780-696-2275

### NUTTIN' FOR CHRISTMAS

I broke my bat on Johnny's head;

Somebody snitched on me. I hid a frog in sister's bed; Somebody snitched on me.

I spilled some ink on Mommy's rug;

I made Tommy eat a bug; Bought some gum with a penny slug;

Somebody snitched on me. Oh, I'm gettin' nuttin' for Christmas

Mommy and Daddy are mad. I'm getting nuttin' for Christ-

'Cause I ain't been nuttin' but

had.

I put a tack on teacher's chair Somebody snitched on me. I tied a knot in Susie's hair Somebody snitched on me.

I did a dance on Mommy's plants

Climbed a tree and tore my pants

Filled the sugar bowl with ants Somebody snitched on me. So, I'm gettin' nuttin' for Christmas

Mommy and Daddy are mad. I'm gettin' nuttin' for Christmas

'Cause I ain't been nuttin' but

had

I won't be seeing Santa Claus; Somebody snitched on me. He won't come visit me be-

Somebody snitched on me.

Next year I'll be going straight; Next year I'll be good, just

I'd start now, but it's too late; Somebody snitched on me.

So you better be good whatever you do

'Cause if you're bad, I'm warning you,

You'll get nuttin' for Christmas.

# ROCKING AROUND THE CHRISTMAS TREE

Rocking around the Christmas


At the Christmas party hop Mistletoe hung where you can see

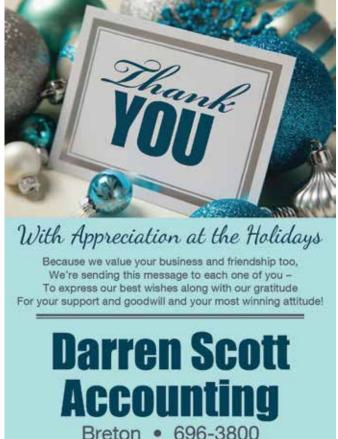
Every couple tries to stop. Rocking around the Christmas tree. Let the Christmas spirit ring Later we'll have some pumpkin pie

And we'll do some caroling. you will get a sentimental Feeling when you hear Voices singing let's be jolly, Deck the halls with boughs of holly.

Rocking around the Christmas tree.

Have a happy holiday Everyone dancing merrily In the new old-fashioned way.





### JINGLE BELLS

Dashing through the snow, in a one-horse open sleigh,

Over the fields we go, laughing all the way.

Bells on bob-tails ring, making spirits bright,

What fun it is to ride and sing a sleighing song tonight.

Jingle bells, jingle bells, jingle all the way!

O what fun it is to ride in a one-horse open sleigh.

Jingle bells, jingle bells, jingle all the way!

O what fun it is to ride in a one-horse open sleigh.

A day or two ago, I thought I'd take a ride

And soon Miss Fanny Bright, was seated by my side;

The horse was lean and lank, misfortune seemed his lot;

He got into a drifted bank and we got upsot

Jingle bells, jingle bells, jingle all the way!

O what fun it is to ride in a one-horse open sleigh.

Jingle bells, jingle bells, jingle all the way!

O what fun it is to ride in a onehorse open sleigh.

Breton, AB

A day or two ago, the story I must tell

I went out on the snow, and on my back I fell;

A gent was riding by, in a onehorse open sleigh

He laughed as there I sprawling lie but quickly drove away

Jingle bells, jingle bells, jingle all the way!

O what fun it is to ride in a one-horse open sleigh.

Jingle bells, jingle bells, jingle all the way!

O what fun it is to ride in a onehorse open sleigh.

Now the ground is white, go it while you're young

Take the girls tonight, and sing this sleighing song;

Just get a bob-tailed bay, two-forty as his speed

Hitch him to an open sleigh and crack! you'll take the lead

Jingle bells, jingle bells, jingle all the way!

O what fun it is to ride in a one-horse open sleigh.

Jingle bells, jingle bells, jingle all the way!

O what fun it is to ride in a one-horse open sleigh.

(780) 696-3551



CHEERS TO YOU! We're overflowing with gratitude this holiday season, And good folks like you are the reason that we'd like to lift our glasses and say, We wish you the merriest holiday

from the staff at Winfield Liquor Loft

682-2474



May you find yourself rich in good fortune this holiday season, nurrounded by family, friends and plenty of joy. At this special time of year, we'd like to extend our sincere best wishes to you and yours. It's always a pleasure serving good folks like you, and we look forward to doing business with you again in the new year. Merry Christmas, and many thanks for banking with us. Your support is greatly appreciated.

From Management & Staff of

**ATB** Financial

682-2447

Winfield, Alta

Jolly, Happy
Christmas

Hats off to you, our valued customers and friends, at Christmastime! We'd like to take this opportunity to thank you for your goodwill and support year round.

We certainly do appreciate it.

Here's hoping you and your loved ones enjoy a most merry season. May it be filled with all of the special things that make the holidays so magical and memorable. Best Wishes!

## pahl·howard·llp

LAW FIRM

### Season's Greetings

With best wishes to our neighbors, friends and associates at this joyous time of year.

For your trust in us, we are deeply grateful.

Merry Christmas from Management & Staff

at

Pahl Howard LLP Leduc, AB 986-8428 Page 18 Community Voice December 20, 2016



### IT CAME UPON A MIDNIGHT CLEAR

It came upon the midnight strife, clear.

That glorious song of old, From angels bending near the

To touch their harps of gold! "Peace on the earth, good will to men,

From heaven's all gracious King!

The world in solemn stillness

To hear the angels sing.

Still through the cloven skies they come.

With peaceful wings unfurled, And still their heavenly music

O'er all the weary world; Above its sad and lowly plains, They bend on hovering wing. And ever o'er its Babel sounds, The blessed angels sing.

Yet with the woes of sin and

The world hath suffered long: Beneath the angel-strain have

Two thousand years of wrong; And man, at war with man, hears not.

The love song which they bring:

O hush the noise, ye men of

And hear the angels sing.

For lo! the days are hastening

By prophet bards foretold,

When, with the ever-circling years,

Shall come the Age of Gold;

When peace shall over all the

Its ancient splendors fling, And all the world give back the

Which now the angels sing.





# HARK! THE HERALD ANGELS SING

Hark! the herald angels sing Glory to the new-born King! Peace on earth and mercy

Peace on earth and mer mild.

God and sinners reconciled!
Joyful, all ye nations, rise,
Join the triumph of the skies;
With th' angelic host proclaim
Christ is born in Bethlehem!
Hark! the herald angels sing
Glory to the new-born King!
Christ, by highest heaven
adored:

Christ, the everlasting Lord; Late in time behold him come, Offspring of the Virgin's womb.

Veiled in flesh the Godhead see;

Hail the incarnate Deity, Pleased as man with man to dwell;

Jesus, our Emmanuel! Refrain Mild he lays his glory by, Born that man no more may

Born to raise the sons of earth, Born to give them second birth

Risen with healing in his wings.

Light and life to all he brings, Hail, the Sun of Righteousness!

Hail, the heaven-born Prince of Peace! Refrain

Come, Desire of nations come, Fix in us Thy humble home;

Rise, the Woman's conquering Seed.

Bruise in us the Serpent's head

Adam's likeness now efface: Stamp Thine image in its place:

Second Adam, from above, Reinstate us in thy love. Refrain



### It's Been a Real Treat Serving You!

Merry Christmas and many thanks to the best bunch of people - our customers!

Sobeys
Drayton Valley

(780) 542-4644



Here's hoping the holiday delivers an abundance of glad tidings to you and yours. For you kind patronage, you have our heartfelt thanks.

From Julie Strocher, Corrie Bast & Patti Flinkman

Julie's Windows, Kitchens, Bed & Bath Ltd.

5132 - 50 Street, Drayton Valley (780) 621-0045



### WHITE CHRISTMAS

I'm dreaming of a white Christmas

Just like the ones I used to know

Where the treetops glisten, and children listen

To hear sleigh bells in the snow I'm dreaming of a white Christmas

With every Christmas card I write

May your days be merry and

bright

And may all your Christmases be white

I'm dreaming of a white Christmas

With every Christmas card I write

May your days be merry and

And may all your Christmases be white

### JINGLE BELL ROCK

Jingle bell, jingle bell, jingle bell

Jingle bells swing and jingle bells ring

Snowing and blowing up bushels of fun

Now the jingle hop has begun. Jingle bell, jingle bell, jingle bell rock

Jingle bells chime in jingle bell time

Dancing and prancing in Jingle Bell Square

In the frosty air.

What a bright time, it's the right time

To rock the night away

Jingle bell time is a swell time

To go gliding in a one-horse sleigh

Giddy-up jingle horse, pick up your feet

Jingle around the clock

Mix and a-mingle in the jingling feet

That's the jingle bell, That's the jingle bell, That's the jingle bell rock.

### AWAY IN A MANGER

Away in a manger, no crib for a bed,

The little Lord Jesus laid down his sweet head.

The stars in the bright sky looked down where he lay,

The little Lord Jesus asleep on the hay.

The cattle are lowing, the baby awakes,

But little Lord Jesus no crying he makes.

I love thee, Lord Jesus! Look

down from the sky,

And stay by my side until morning is nigh.

Be near me Lord Jesus, I ask thee to stay.

Close by me forever,

And love my I pray.

Bless all the dear children, In thy tender care.

And take them to heaven, To be with thee there.

### LET IT SNOW

Oh the weather outside is frightful,

But the fire is so delightful,

And since we've no place to go, Let It Snow! Let It Snow! Let It

Snow! It doesn't show signs of stopping,

And I've bought some corn for popping,

The lights are turned way down low,

Let It Snow! Let It Snow! Let It Snow!

When we finally kiss goodnight, How I'll hate going out in the storm!

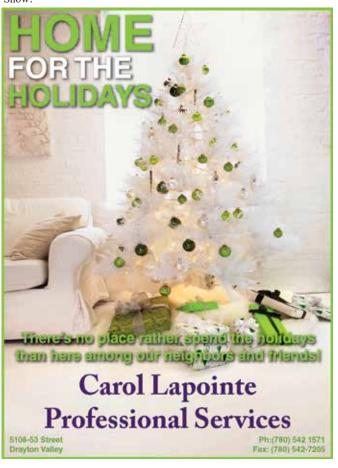
But if you'll really hold me tight, All the way home I'll be warm.

The fire is slowly dying,

And, my dear, we're still good-bying,

But as long as you love me so, Let It Snow! Let It Snow! Let It Snow!





### **Community Voice Page 21**

### GRANDMA GOT RUN OVER BY A REINDEER

Grandma got run over by a reindeer

Walking home from our house Christmas eve.

You can say there's no such thing as Santa,

But as for me and Grandpa, we believe.

She'd been drinkin' too much egg nog,

And we'd begged her not to go.

But she'd left her medication,

So she stumbled out the door into the snow.

When they found her Christmas mornin',

At the scene of the attack.

There were hoof prints on her forehead,

And incriminatin' Claus marks on her back.

Grandma got run over by a reindeer.

Walkin' home from our house Christmas eve.

You can say there's no such thing as Santa,

But as for me and Grandpa, we believe.

Now were all so proud of Grandpa,

He's been takin' this so well. See him in there watchin' foot-

Drinkin' beer and playin' cards with cousin Belle.

ball,

It's not Christmas without Grandma.

All the family's dressed in black.

And we just can't help but wonder:

Should we open up her gifts or send them back?

Grandma got run over by a reindeer,



Walkin' home from our house Christmas eve.

You can say there's no such thing as Santa,

But as for me and Grandpa, we believe.

Now the goose is on the table And the pudding made of fig. And a blue and silver candle,

That would just have matched the hair in Grandma'swig.

I've warned all my friends and neighbours.

Better watch out for your-

selves."

They should never give a license,

To a man who drives a sleigh and plays with elves.

Grandma got run over by a reindeer,

Walkin' home from our house, Christmas eve.

You can say there's no such thing as Santa,

But as for me and Grandpa, we believe.







### LITTLE DRUMMER BOY

Come they told me, pa rum pum pum pum

A new born King to see, pa rum pum pum pum

Our finest gifts we bring, pa rum pum pum pum To lay before the King, pa rum

pum pum pum, rum pum pum pum

rum pum pum pum, rum pum pum pum,

So to honor Him, pa rum pum pum pum,

When we come.

Little Baby, pa rum pum pum

I am a poor boy too, pa rum pum pum pum

I have no gift to bring, pa rum pum pum pum

That's fit to give the King, pa

rum pum pum pum,

rum pum pum pum, rum pum pum pum,

Shall I play for you, pa rum pum pum pum,

On my drum?

Mary nodded, pa rum pum pum pum

The ox and lamb kept time, parum pum pum pum

I played my drum for Him, pa rum pum pum pum

I played my best for Him, pa rum pum pum pum,

rum pum pum pum, rum pum pum pum,

Then He smiled at me, pa rum pum pum pum

Me and my drum.

### JOLLY OLD SAINT NICHOLAS

Jolly old Saint Nicholas, Lean your ear this way! Don't you tell a single soul What I'm going to say; Christmas Eve is coming soon; Now, you dear old man, Whisper what you'll bring to

me;

Tell me if you can. When the clock is striking

When the clock is strikin twelve,

When I'm fast asleep,

Down the chimney broad and black,

With your pack you'll creep; All the stockings you will find Hanging in a row; Mine will be the shortest one,

You'll be sure to know. Johnny wants a pair of skates;

Susy wants a dolly;

What you think is right.

Nellie wants a story book; She thinks dolls are folly; As for me, my little brain Isn't very bright; Choose for me, old Santa Claus,

### TE HOLISETOD

Up on the housetop reindeer pause

Out jumps good old Santa Clause Down thru the chimney with lots of toys

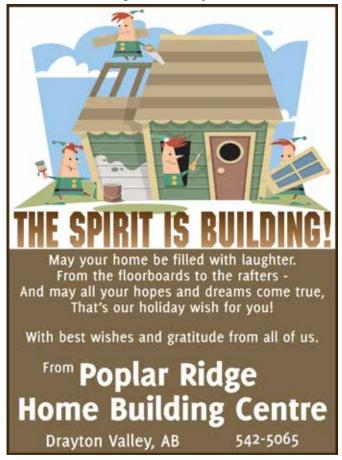
All for the little ones Christmas joys. Chorus Ho, ho, ho! Who wouldn't go! Ho, ho, ho! Who wouldn't go! Up on the housetop

Click, click, click Down thru the chimney with

Good Saint Nick First comes the stocking Of little Nell Oh, dear Santa
Fill it well
Give her a dolly
That laughs and cries
One that will open
And shut her eyes
Repeat Chorus
Next comes the stocking

Of little Will
Oh, just see what
A glorious fill
Here is a hammer
And lots of tacks
Also a ball
And a whip that cracks
Repeat Chorus





### HAPPY HOLIDAY

Happy Holiday Happy Holiday

While the merry bells keep ringing

May your every wish come true

Happy Holiday Happy Holiday

May the calendar keep bring-

Happy Holidays to you

It's the holiday season

And Santa Claus is coming back

The Christmas snow is white on the ground

When old Santa gets into town He'll be coming down the chimney, down

Coming down the chimney, down

It's the holiday season

And Santa Claus has got a toy For every good girl and good little boy

He's a great big bundle of joy He'll be coming down the chimney, down

Coming down the chimney,

He'll have a big fat pack upon

his back

And lots of goodies for you and me

So leave a peppermint stick for old St. Nick

Hanging on the Christmas tree It's the holiday season

With the whoop-de-do and hickory dock

And don't forget to hang up your sock

"Cause just exactly at 12 o'clock

He'll be coming down the chimney

Coming down the chimney

Coming down the chimney, down!

Happy Holiday

Happy Holiday

While the merry bells keep bringing

Happy Holidays to you

Happy Holiday

Happy Holiday

May the calendar keep bringing

Happy Holidays to you

To you

Happy Holiday







Page 24 Community Voice December 20, 2016

# Nerry Christmas from Guy Norrison Non-Restricted Firearms Course & Exam Combined Non-Restricted & Restricted Restricted Only Firearms Course & Exam This is the course you need to get your Firearms License. To Register Please Call Guy (780) 461-7686



# SANTA CLAUS IS COMING TO TOWN

Oh! You better watch out,
You better not cry,
You better not pout,
I'm telling you why:
Santa Claus is coming to town!
He's making a list,
He's checking it twice,
He's gonna find out
who's naughty or nice.
Santa Claus is coming to town!
He sees you when you're

sleeping,

He knows when you're awake.

He knows when you've been bad or good,

So be good for goodness sake! So...You better watch out.



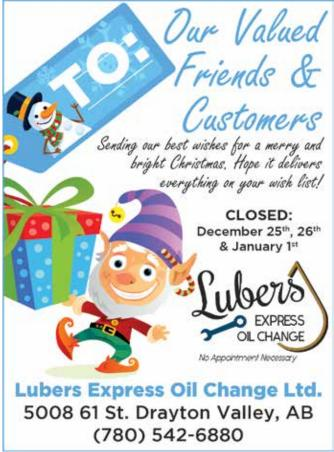
You better not cry You better not pout, I'm telling you why. Santa Claus is coming to town. Little tin horns. Little toy drums. Rudy-toot-toot and rummy tum tums. Santa Claus is coming to town. Little toy dolls that cuddle and coo, Elephants, boats and Kiddie cars too. Santa Claus is coming to town. The kids in Girl and Boy Land will have a jubilee. They're gonna build a toyland

all around the Christmas tree.
Oh....You better watch out,
You better not cry.
You better not pout,
I'm telling you why.
Santa Claus is comin'
Santa Claus is comin'

Santa Claus is comin'

To town.





December 20, 2016 **Community Voice Page 25** 

### LOSE WEIGHT WITH THE HEALTHIES





FUNCTION





TASTES

### PREVAIL SLIMROAST

Formulated with natural appetite suppressants, feel good ingredients and detox components SimROAST is a great addition to your weight SImROAST will produce exciting results, but you will love the taste of this delicious Italian dark roast coffee.

### GREAT FOR:

- ) Controls appetite
- Regulates sugar absorption
- Regulates fat absorption
- Promotes brain health and focus
- ) Elevates mood
- ) Antioxidant

### MANAGING

### **YOUR WEIGHT**







**FORMULA** 

PROPRIETARY HEALTHY WEIGHT MANAGEMENT

### PREVAIL TRIM

Formulated with natural appetite suppressants and ingredients to help detoxify your body, Prevail Trim is a great addition to any weight management program.

And as if helping to manage your weight in a healthy way were not exciting enough. just wait until you taste this delicious drink!

You will LOVE it!















VALENTUS



### BE HEALTHY!

### **FEEL ALIVE!**

### PREVAIL IMMUNE BOOST

) PACKED WITH ANTIOXIDANTS SUPPORT IMMUNE HEALTH VITAMINS AND MINERALS



### **PREVAIL** ENERGY

) WORKS IN MINUTES ) BOOSTS ENERGY

LASTS FOR HOURS

www.ValentusTour.com/Ladybug

(780) 907-8642

Page 26 Community Voice December 20, 2016

# M.T. CONCRETE SERVICES Honest & Reliable FOR ALL YOUR RESIDENTIAL PROJECTS Sidewalks, Patios, Garage Pads, Driveways, Gradebeams, Exposed Concrete, Coloured & Stamped Concrete, Bobcat & Dump Trailer Services FALL SPECIALS Large Yard Clean-ups Lawn Replacements Small Maintenance Jobs 780.499.3172 Free Estimates Call Mike Swityk

SERVING DEVON & SURROUNDING AREA SINCE 1998





# OH COME, ALL YE FAITHFUIL

O come, all ye faithful, Joyful and triumphant,

O come ye, O come ye to Beth-

Come and behold him,

Born the King of angels;

O come, let us adore him,

O come, let us adore him,

O Come, let us adore him, Christ the Lord.

God of God,

Light of Light,

Lo! he abhors not the Virgin's womb:

Very God,

Begotten, not created; Refrain



Sing, choirs of angels, Sing in exultation,

Sing, all ye citizens of heaven above:

Glory to God

In the highest; Refrain

See how the shepherds,

Summoned to his cradle,

Leaving their flocks, draw nigh to gaze;

We too will thither

Bend our joyful footsteps; Refrain

Child, for us sinners

Poor and in the manger,

We would embrace thee, with love and awe;

Who would not live thee,

Loving us so dearly? Refrain

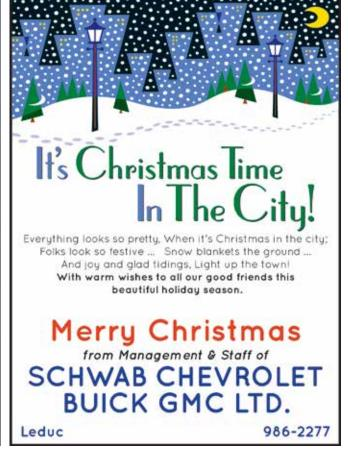
Yea, Lord, we greet thee,

Born this happy morning;

Jesus, to thee be glory given;

Word of the Father,

Now in flesh appearing; Refrain



### ALL I WANT FOR CHRISTMAS IS MY TWO FRONT T

Every body stops and stares at me These two teeth are gone as you can see I don't know just who to blame for this catastrophe! But my one wish on Christmas

is as plain as it can be! All I want for Christmas is my two front teeth,

my two front teeth, see my two front teeth! Gee, if I could only have my two front teeth, then I could wish you "Merry Christmas."

It seems so long since I could say,

"Sister Susie sitting on a thistle!"

Gosh oh gee, how happy I'd

if I could only whistle (thhhh, thhhh)

All I want for Christmas is my two front teeth, my two front teeth,

see my two front teeth. Gee, if I could only have my two front teeth, then I could wish you "Merry Christmas!"

# HAVE YOUR

Have yourself a merry little Christmas,

Let your heart be light From now on,

our troubles will be out of sight Have yourself a merry little Christmas,

Make the Yule-tide gay, From now on,

our troubles will be miles away. Here we are as in olden days,

Happy golden days of yore. Faithful friends who are dear to

Through the years We all will be together, If the Fates allow Hang a shining star upon the highest bough. And have yourself

A merry little Christmas now.

Gather near to us once more.

### WITH BEST We couldn't have done it without your support. From Gary and Murray at STOP AUTOR Sunnybrook, Alberta | 780-789-2514



Chestnuts roasting on an open fire,

Jack Frost nipping on your nose.

Yuletide carols being sung by a choir.

And folks dressed up like Eskimos.

Everybody knows a turkey and some mistletoe,

Help to make the season bright. Tiny tots with their eyes all aglow,

Will find it hard to sleep tonight.

They know that Santa's on his way;

He's loaded lots of toys and goodies on his sleigh.

And every mother's child is going to spy,

To see if reindeer really know how to fly.

And so I'm offering this simple phrase,

To kids from one to ninety-two,

Although its been said many times, many ways,

A very Merry Christmas to you!



Page 28 Community Voice December 20, 2016





# Welcome the Season! It may be cold outside, but our hearts are warmed by thoughts of the many good people we've had the privilege to serve this year. Happy Holidays and thanks! For - Tec Inc. **Drayton Valley**

### DO YOU HEAR WHAT I HEAR?

Said the night wind to the little sea, lamb,

"Do you see what I see? Way up in the sky, little lamb, Do you see what I see?

A star, a star, dancing in the night

With a tail as big as a kite, With a tail as big as a kite." Said the little lamb to the shepherd boy,

"Do you hear what I hear? Ringing through the sky, shepherd boy,

Do you hear what I hear? A song, a song high above the

With a voice as big as the the



With a voice as big as the the sea."

Said the shepherd boy to the mighty king,

"Do you know what I know? In your palace warm, mighty

Do you know what I know? A Child, a Child shivers in the

Let us bring him silver and

Let us bring him silver and gold."

Said the king to the people everywhere,

"Listen to what I say!

Pray for peace, people, everywhere.

Listen to what I say!

The Child, the Child sleeping in the night

He will bring us goodness and

He will bring us goodness and



### WINTER WONDERLAND

Sleigh bells ring, are you listening,

In the lane, snow is glistening A beautiful sight,

We're happy tonight.

Walking in a winter wonderland.

Gone away is the bluebird, Here to stay is a new bird

He sings a love song, As we go along,

Walking in a winter wonder-

In the meadow we can build a snowman.

Then pretend that he is Parson Brown

He'll say: Are you married? We'll say: No man,

But you can do the job

When you're in town.

Later on, we'll conspire,

As we dream by the fire To face unafraid,

The plans that we've made, Walking in a winter wonder-

In the meadow we can build a snowman

And pretend that he's a circus clown

We'll have lots of fun with mister snowman,

Until the alligators knock him down.

When it snows, ain't it thrilling,

Though your nose gets a chilling

We'll frolic and play, the Eskimo way,

Walking in a winter wonderland.

Walking in a winter wonderland,

Walking in a winter wonderland

### I'LL BE HOME FOR CHRISTMAS

I'll be home for Christmas You can plan on me Please have snow and mistle-

And presents on the tree Christmas Eve will find me Where the love light gleams I'll be home for Christmas If only in my dreams I'll be home for Christmas You can plan on me Please have snow and mistle-

And presents on the tree Christmas Eve will find me Where the love light gleams I'll be home for Christmas If only in my dreams If only in my dreams







### SLEIGH RIDE

Just hear those sleigh bells jingling

Ring ting tingling too.

Come on, it's lovely weather For a sleigh ride together with you.

Outside the snow is falling And friends are calling "Yoo hoo."

Come on, it's lovely weather For a sleigh ride together with you.

Giddy up, giddy up, giddy up, Let's go, Let's look at the show,

We're riding in a wonderland of snow.

Giddy up, giddy up, giddy up, It's grand, Just holding your hand,

We're gliding along with a song

Of a wintry fairy land.

Our cheeks are nice and rosy And comfy cozy are we

We're snuggled up together

Like two birds of a feather

Like two birds of a feather would be

Let's take that road before us And sing a chorus or two Come on, it's lovely weather For a sleigh ride together with you.

There's a birthday party
At the home of Farmer Gray
It'll be the perfect ending a
perfect day

We'll be singing the songs
We love to sing without a single stop,

At the fireplace while we watch The chestnuts pop.

Pop! pop! pop!

There's a happy feeling

Nothing in the world can buy, When they pass around the

chocolate

And the pumpkin pie

It'll nearly be like a picture print

By Currier and Ives

These wonderful things are the things

We remember all through our lives!

Just hear those sleigh bells jingling,

Ring ting tingling too

Come on, it's lovely weather For a sleigh ride together with you,

Outside the snow is falling
And friends are calling "Yoo
hoo,"

Come on, it's lovely weather For a sleigh ride together with you.

Giddy up, giddy up, giddy up, Let's go, Let's look at the show.

We're riding in a wonderland of snow.

Giddy up, giddy up, giddy up, It's grand, Just holding your nand,

We're gliding along with a song

Of a wintry fairy land. Our cheeks are nice and rosy And comfy cozy are we

We're snuggled up together Like two birds of a feather

would be
Let's take that road before us

And sing a chorus or two Come on, it's lovely weather For a sleigh ride together with you.







# THREE KINGS OF

We three kings of Orient are Bearing gifts we traverse afar. Field and fountain, moor and mountain.

Following yonder star.

Chorus

O star of wonder, star of night, Star with royal beauty bright,

Westward leading, still pro-

Guide us to thy perfect Light. Born a king on Bethlehem's plain,

Gold I bring to crown Him again,

King forever, ceasing never Over us all to reign. Chorus Frankincense to offer have I. Incense owns a Deity nigh.

Prayer and praising all men raising,

Worship Him, God on high.

Myrrh is mine: Its bitter per-

City sidewalks, busy sidewalks Dressed in holiday style.

In the air

There's a feeling

of Christmas.

Children laughing

People passing

Meeting smile after smile

And on ev'ry street corner vou'll hear.

Silver bells, silver bells It's Christmas time in the city. Ring-a-ling, hear them sing. Soon it will be Christmas day. Strings of street lights Even stop lights Blink a bright red and green

As the shoppers rush

Home with their treasures.

Hear the snow crunch.

See the kids bunch.

This is Santa's big scene. And above all this bustle

You'll hear.

Silver bells, silver bells It's Christmas time in the city Ring-a-ling, hear them sing Soon it will be Christmas day.

Breaths a life of gathering gloom.

Sorrowing, sighing, bleeding

Sealed in the stone-cold tomb. Chorus

Glorious now behold Him arise.

King and God and Sacrifice. Alleluia, alleluia!

Sounds through the earth and skies. Chorus

Rudolph, the red-nosed rein-

had a very shiny nose. And if you ever saw him, you would even say it glows. All of the other reindeer

used to laugh and call him

They never let poor Rudolph join in any reindeer games. Then one foggy Christmas Eve

"Rudolph with your nose so

Santa came to say:

bright,

won't you guide my sleigh tonight?"

Then all the reindeer loved him as they shouted out with glee, Rudolph the red-nosed rein-

you'll go down in history!



With glad tidings to you and your kin from all of us at this special season.

We thank you for choosing us and look forward to serving you in the new year.

Wishing you a Merry Christmas and the Best In the New Year. from Management & Staff

HILL 'N' DALE INSURANCE LTD. **GENERAL INSURANCE &** AGENT FOR ALBERTA REGISTRIES

**BRETON, ALBERTA** Office Phone: (780) 696-3575 Fax: (780) 696-2094

Page 32 Community Voice December 20, 2016



### Let It Snow Wishing You a Let It Snow Classic Christmas! Let It Snow May your holiday be filled with friends, family, tradition and everything that makes the season special. We appreciate your business, and we look forward to serving you in the New Year! from Norm & Jossy HAYDUK TRUCKING LTD. Alder Flats 388-3886

# In the midst of this busy season, We're filted with good cheer and you're the reason So now we'd like to shift gears and say. "Have a Happy Holiday:"

### JOY TO THE WORLD

Joy to the world! the Lord is come;

Let earth receive her King; Let every heart prepare Him room,

and heaven and nature sing, and heaven and nature sing, and heaven, and heaven and nature sing.

Joy to the earth! the Savior reigns; Let men their songs employ; while fields and floods, rocks, hills and plains Repeat the sounding joy, Repeat the sounding joy, Repeat, repeat the sounding joy. No more let sins and sorrows grow,

nor thorns infest the ground;
He comes to make His blessing flow

far as the curse is found, far as the curse is found, far as, far as the curse is found. He rules the world with truth and grace,

and makes the nations prove the glories of His righteousness, and wonders of His love, and wonders of His love, and wonders, wonders of His ove.

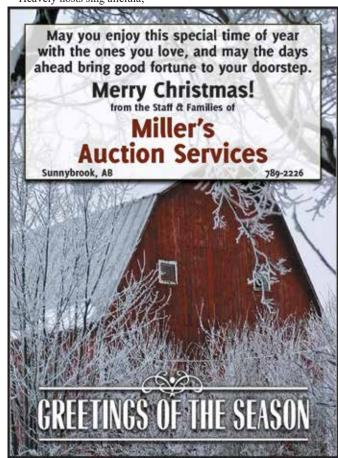
### SILENT NIGHT

Silent night, holy night,
All is calm, all is bright
Round yon virgin mother and

Holy infant so tender and mild, Sleep in heavenly peace. Sleep in heavenly peace. Silent night, holy night, Shepherds quake at the sight, Glories stream from heaven afar, Heavely hosts sing alleluia; Christ the Saviour, is born! Christ the Saviour, is born! Silent night, holy night, Son of God, love's pure light Radiant beams from thy holy face,

With the dawn of redeeming grace,

Jesus, Lord, at thy birth. Jesus, Lord, at thy birth.



### THE TWELVE DAYS OF CHRISTMAS

On the first day of Christmas, my true love sent to me A partridge in a pear tree. On the second day of Christmas.

my true love sent to me
Two turtle doves,
And a partridge in a pear tree.
On the third day of Christmas,
my true love sent to me
Three French hens,
Two turtle doves,
And a partridge in a pear tree.

And a partridge in a pear tree. On the fourth day of Christmas,

my true love sent to me Four calling birds, Three French hens, Two turtle doves, And a partridge in a pear tree. On the fifth day of Christmas, my true love sent to me Five golden rings, Four calling birds, Three French hens. Two turtle doves. And a partridge in a pear tree. On the sixth day of Christmas, my true love sent to me Six geese a-laying, Five golden rings, Four calling birds, Three French hens, Two turtle doves, And a partridge in a pear tree. On the seventh day of Christ-

my true love sent to me
Seven swans a-swimming,
Six geese a-laying,
Five golden rings,
Four calling birds,
Three French hens,
Two turtle doves,
And a partridge in a pear tree.
On the eighth day of Christmas,

mas,

my true love sent to me
Eight maids a-milking,
Seven swans a-swimming,
Six geese a-laying,
Five golden rings,
Four calling birds,
Three French hens,
Two turtle doves,
And a partridge in a pear tree.
On the ninth day of Christmas,
my true love sent to me
Nine ladies dancing,
Eight maids a-milking,
Seven swans a-swimming,

Six geese a-laying, Five golden rings, Four calling birds, Three French hens, Two turtle doves, And a partridge in a pear tree. On the tenth day of Christmas, my true love sent to me Ten lords a-leaping, Nine ladies dancing, Eight maids a-milking, Seven swans a-swimming, Six geese a-laying, Five golden rings, Four calling birds. Three French hens.

Two turtle doves, And a partridge in a pear tree. On the eleventh day of Christ-

my true love sent to me
Eleven pipers piping,
Ten lords a-leaping,
Nine ladies dancing,
Eight maids a-milking,
Seven swans a-swimming,
Six geese a-laying,
Five golden rings,
Four calling birds,
Three French hens,
Two turtle doves,
And a partridge in a pear tree.

On the twelfth day of Christmas,

my true love sent to me
Twelve drummers drumming,
Eleven pipers piping,
Ten lords a-leaping,
Nine ladies dancing,
Eight maids a-milking,
Seven swans a-swimming,
Six geese a-laying,
Five golden rings,
Four calling birds,
Three French hens,
Two turtle doves,
And a partridge in a pear tree!



### **MERRY CHRISTMAS** FROM MARK AT

MARK MARTIN PFEIFFER MASTER BRICK LAYER / MASON

Wildwood, AB 242 - 3308

Page 34 Community Voice December 20, 2016

### NO HOLIDAY CELEBRATION IS COMPLETE UNTIL EGGNOG HAS BEEN SERVED

The holiday season is rife with tradition, from Christmas trees to lighting displays to visits with Santa Claus at the local mall. Families reunite come the holiday season to exchange gifts, enjoy meals together and do a little catching up along the way.

But the holiday season also is synony-

mous with parties. Whether it's to enjoy an office holiday party, a gathering with family and friends or a more intimate gathering at home, such celebrations are a big part of the holiday season and a main reason why this is such a festive and beloved time of year.

As this is a season of celebrating, it's

good to remember that no holiday party is truly complete until eggnog has been served. Enjoyed almost exclusively during the holiday season, eggnog is as much a staple of holiday celebrations as stockings hung by the chimney with care. This year, impress your holiday guests with the following recipe for "Excellent Eggnog" from A.J. Rathbun's "Good Spirits" (Harvard Common Press).

### **Excellent Eggnog**

Serves 8

### Ingredients

- 8 large eggs, preferably organic
- 21/4 cups superfine sugar
- · 8 ounces brandy
- 8 ounces rum
- 4 ounces bourbon
- 1 quart milk
- · Freshly grated nutmeg for garnish

### Directions

- 1. Separate the egg yolks from the egg whites, setting the whites aside for a moment.
- 2. In a large mixing bowl, beat the volks with a hand mixer until completely combined. Add the sugar and beat until it reaches a creamy consistency.
- 3. Add the brandy, rum and bourbon, and then the milk, beating well.
- 4. In a medium-size mixing bowl, beat the egg whites with a hand mixer until soft peaks form (be sure before beating the whites that you have cleaned and thoroughly dried the beaters).
- 5. Fold the egg whites into the yolk-sugar-alcohol mixture. Refrigerate the mix until well chilled (at least 3 hours).
- 6. Stir to recombine as needed. Serve the eggnog in mugs, topping each serving with some nutmeg.









December 20, 2016 Community Voice Page 35

### WARM UP TO A SEASONAL SALAD

(NC) With the dropping temperatures, we often crave the comfort of a hearty dish at the end of the day. But don't forgo the freshness of a seasonal salad just because winter is here. Warm salads with seasonal fruits and vegetables are especially wonderful in the winter months, adding a dose of sunshine and nutrients.

Professional chef Matt Basile has developed a delicious and aromatic salad featuring roasted apples and fennel. He recommends substituting raw produce with roasted fruits and veggies to create warm and seasonal dishes. This dish can be made in a matter of minutes all the while keeping important nutrients inside. While best prepared in the Panasonic Steam Convection Oven, this recipe can be created with a standard oven as well.

### Roasted Apple and Fennel Salad

Prep time: 10 minutes Cook time: 25 minutes

### Ingredients:

- 1 fennel, cut into 8 large pieces (remove stalks but keep the tips)
- 2 Macintosh or honey crisp apples, cut into 8 pieces each

- 1 red onion, cut into 8 pieces
- 4 small yellow tomatoes, cut in half
  - 4 small red tomatoes, cut in half
  - 4 tbsp (60 mL) canola oil
  - 1 tsp (5 mL) salt
  - 1 tsp (5 mL) black pepper
- 1 tsp (5 mL) dried oregano
- 1 tsp (5 mL) brown sugar
- 1 tsp (5 mL) cinnamon
- 5 sprigs fresh thyme

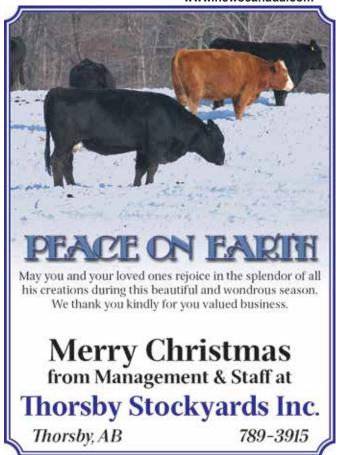
### Directions:

1. Place fennel, onion, tomato, and apple pieces in a large bowl. Add canola oil and all the dry spices. Toss in the bowl.

2. Place on convection oven grill pan. Preheat the unit to 200°C (400°F) on the convection setting and cook for 15 minutes. When the 15 minutes are up, set oven to Grill 1 and roast for another 10 minutes. Serve.

Find more great recipes for creating healthy dishes online at panasonic. com/ca/steam and join the conversation online by following #GetHealthy-Fast

### www.newscanada.com









Page 36 Community Voice December 20, 2016



Thanks and Merry Christmas! from VALLEY CONCRETE (2003) INC. DRAYTON VALLEY, AB 542-5488



### HEALTHY HOLIDAY DESSERT OPTION

A certain measure of overindulgence is anticipated during the holiday season. Rich foods and desserts are served, and parties are plentiful. However, those who plan to stick to their healthy eating plans can still enjoy tastes of the season without compromising their fitness or dietary goals.

Many recipes can be made healthier with some simple substitutions, and that even includes decadent desserts. Take, for example, "Wickedly Decadent Deep Chocolate Truffles" from "Low Fat for Life," (DK) by Sue Krietzman. This low-fat version of a high-fat classic will taste delicious without being too sinful.

### Wickedly Decadent Deep Chocolate Truffles

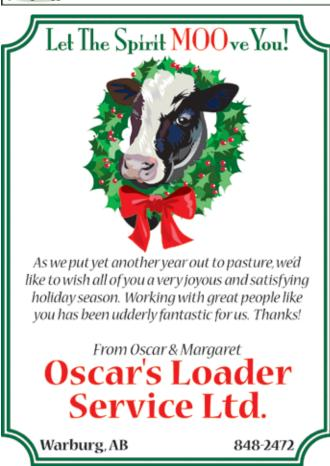
Makes 24


### Ingredients

- 6 ounces semisweet chocolate
- 6 ounces very low-fat fromage frais
- 2 tablespoons confectioners' sugar
- 1/2 teaspoon vanilla extract
- 1/2 ounces semisweet chocolate, grated

### Directions

- 1. Break the chocolate into a bowl over a pan of simmering water. Let it melt, stirring occasionally.
- 2. In a separate bowl, whisk together the fromage frais and sugar. Whisk in the vanilla.
- 3. When the chocolate is melted and smooth, remove from the heat and allow to cool slightly. Slowly whisk the chocolate into the fromage frais mixture, using a rubber spatula to incorporate every bit of chocolate. Cover with plastic wrap and chill for an hour.
- 4. Line a baking sheet with waxed paper. Scatter the grated chocolate on a plate. Scoop out the chilled chocolate mixture in teaspoonfuls, roll into balls, then roll the balls in the grated chocolate and put on the prepared baking sheet. Cover with plastic wrap and refrigerate until firm.
- 5. Put the truffles in small paper cases. Store in an airtight container in the refrigerator until ready to use.





# CREATE A DELICIOUS DESSERT FOR HOLIDAY CELEBRATIONS

Lavish meals are a large part of holiday celebrations, with many people indulging in dinners and desserts throughout the holiday season. This is a time when many families display their best recipes, and these may include certain desserts that can be labor-intensive to make or something more fitting for a special occasion.

Cheesecake is an example of a dessert that, due to the time it takes to create and the richness of the dessert itself, is not something many people eat on a regular basis. However, with a time-saving recipe, cheesecake can become a dessert prepared in little time for holiday festivities. Try "Cinnamon Caramel Cheesecake Squares" from "Pampered Chef Season's Best, Fast, Fun & Fabulous" by Pampered Chef® Test Kitchens.

### **Cinnamon Caramel Cheese-cake Squares**

Makes 24 squares

#### **Ingredients**

- 2 8-ounce packages seamless crescent dough
- 2 8-ounce packages cream cheese
- 1 egg
- 2 teaspoons vanilla extract
- 3/4 cup sugar, divided
- · Flour for dusting
- 1 tablespoon cinnamon
- 1/2 cup caramel topping

#### **Directions**

- 1. Preheat oven to 350 F. Unroll one package of crescent dough into a shallow baking pan. Roll out the dough to edges.
- 2. Heat the cream cheese in a microwave-safe bowl, uncovered, on high for 30 to 40 seconds, or until softened. Whisk until almost smooth.
- 3. Add the egg, vanilla and 1/2 cup of the sugar to the bowl. Whisk until smooth. Spread over the crescent dough.
- 4. Lightly sprinkle the flat side of a cutting board with flour.

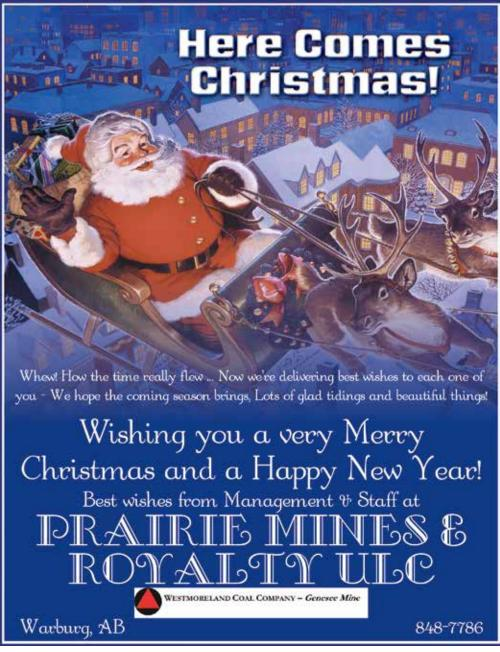
Unroll the second package of crescent dough and roll it into a 13- by 12-inch rectangle.

- 5. Fold the dough in half from the short end; gently lift and place in the pan. Unfold and gently stretch the dough over the cream cheese layer; press the edges to seal. Cut off corners of dough hanging over and discard.
- 6. Bake 22 to 24 minutes, until golden brown.
- 7. Combine the remaining 1/4

cup sugar and cinnamon in a small bowl. Place the caramel topping in a 1-cup measuring cup.

- 8. Remove the pan from the oven. Immediately pour the caramel topping over the cheese-cake and spread to the edges of the crust. Sprinkle with the cinnamon-sugar mixture; let stand for 10 minutes.
- 9. Using a utility knife, cut into 4 x 6 rows to make 24 squares.





Page 38 Community Voice December 20, 2016

(NC) During the holidays, it is easy to veer from a heart healthy diet and lifestyle. This can be made even more challenging when it comes to desserts. After all, who can say no to delicious baked goods from friends and family?

When it comes to baking your own treats at home, incorporating a soft,

## TRY BETTER-FOR-YOU BAKING THIS HOLIDAY SEASON

non-hydrogenated margarine can help make cookies soft and chewy. Becel Buttery Taste margarine is made with a blend of oils, including canola and sunflower oils, and contains 80 per cent less saturated fat than butter. It also has no artificial colours, flavours, or preservatives.

This holiday season, try this simple and delicious cookie recipe as your first step towards better-for-you baking: Anything Goes Cookie
Dough Cranberry Chocolate
Oatmeal Granola Cookie

Prep time: 10 minutes Cook time: 25 minutes Makes: 84 cookies

#### Ingredients:

- 2 1/4 cups (550 mL) all-purpose flour
- 1 tsp (5 mL) baking soda
- 1/2 tsp (2 mL) salt
- 1 cup (250 mL) Becel Buttery Taste margarine
- 1 cup (250 mL) firmly packed light brown sugar
- 1/4 cup (60 mL) granulated sugar
- 2 large eggs
- 1 tsp. (5 mL) vanilla extract
- 1 cup (250 mL) rolled oats
- 1 cup (250 mL) dried cranberries
  - 1/2 cup (125 mL) flax seeds
- 1/2 cup (125 mL) raw sunflower seeds
- 1 tbsp (15 mL) ground cinnamon
- 1/2 cup (125 mL) mini semi-

sweet chocolate chips

#### Directions:


- 1. Preheat oven to 375°F (190°C). Combine flour, baking soda, and salt in medium bowl; set aside.
- 2. Beat margarine with sugars in large bowl. Mix eggs and vanilla until blended.
- 3. Gradually add in flour mixture; beat just until blended. Add oats, cranberries, flax seeds, sunflower seeds, cinnamon, and mini chips.
- 4. Drop mixture by the tablespoon on ungreased baking sheets, 2 inches (5 cm) apart. Slightly press each cookie down before baking. Bake 5 to 7 minutes or until edges are golden.
- 5. Cool 2 minutes on wire rack; remove cookies from sheets and cool completely.

Nutrition information and more recipe ideas can be found at Becel.ca.

www.newscanada.com







### A TASTY TREAT FOR HOLIDAY GUESTS

Hosting family and friends is one of the joys of the holiday season. For many families, holiday gatherings are the one time of year when all family members get together to enjoy time as a family.

Holiday hosts not only have a lot on their plates, but they also want to ensure their guests end up with lots on their plates. Food plays a central role at holiday parties and dinners, and hosts who want to try their hand at creating a decadent treat their guests have likely never tasted before, can consider the following recipe for "Aint Luverta's Dr. Pepper Cake," courtesy of Patty Pinner's "Sweets: Soul Food Desserts & Memories" (Ten Speed Press).

### Aint Luverta's Dr. Pepper Cake

Makes one 9- by 13-inch cake

#### Ingredients

#### Cake

- 2 cups all-purpose flour, sifted
- 1 teaspoon baking soda
- 2 cups granulated sugar
- 1 cup (2 sticks) unsalted butter
- 11/2 cups miniature marshmallows
- 3 tablespoons unsweetened cocoa powder
- 1 cup Dr. Pepper
- 2 eggs
- 11/2 cups buttermilk
- 1 teaspoon vanilla extract

#### **Dr. Pepper Frosting**

- 1/2 cup (1 stick) unsalted butter, softened
- 6 tablespoons Dr. Pepper
- 3 tablespoons unsweetened cocoa powder
- 1 1-pound box confectioners' sugar, sifted
- 1 teaspoon vanilla extract
- 1 cup chopped pecans

#### Directions

Preheat the oven to 350 F. Grease, but do not flour, a 9- by 13-inch pan. Set it aside.

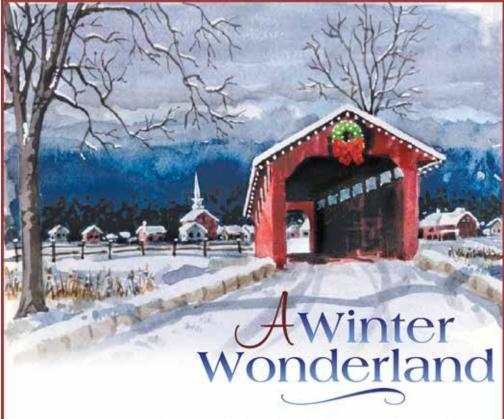
To make the cake, in a large bowl, sift together the flour and baking soda. Gradually stir in the sugar. Set aside.

In a saucepan, heat the butter, marshmallows, cocoa, and Dr. Pepper. Stir constantly until the butter and the marshmallows are melted. Do not allow the mixture to boil. Pour the marshmallow mixture over the flour mixture. Beat well. Set side. In another bowl, beat the eggs until they are light and fluffy. Stir in the buttermilk and vanilla extract. Mix well. Beat the egg mixture into the flour mixture until well blended and the batter is smooth. Pour the batter into

the prepared pan. Bake for 50 to 55 minutes, or until the center of cake springs back when lightly touched. Let the cake cool on a rack for 10 minutes.

To make the frosting, in a saucepan, combine the butter, Dr. Pepper and cocoa powder. Bring the mixture to a boil over low heat, stirring constantly. Remove the pan from the heat. Gradually stir in the confectioners' sugar until the mixture is smooth, then fold in the vanilla extract and pecans. Spread over the warm cake.





May you enjoy the beauty and splendor of this special time of year with loved ones and friends, and please accept our best wishes and gratitude for your loyal and continued support.

Season's Greetings from Management & Staff at

# DALMAC OILFIELD SERVICES INC.

Warburg, Alta

848-2225

Page 40 Community Voice December 20, 2016



## GIVE THE GIFT OF HOMEMADE FUDGE

Chocolate is one of the most universally beloved confections and is especially popular come Christmas.

Fudge is a chocolate dessert admired by many. Easy to prepare and even easier to devour, fudge can be made earlier in the day and served after your Christmas Day dinner. Enjoy this recipe for "Easy Chocolate Fudge" courtesy of Nestlé's "Very Best Baking." According to Nestlé, this glossy combination of chocolate morsels and sweetened condensed milk is even better when it's embellished with va-

nilla and chopped nuts.

## **Easy Chocolate Fudge** *Ingredients*

- 2 cups (12-oz. package) Nestlé® Toll House® Semi-Sweet Chocolate Morsels
- 1 can (14 oz.) Nestlé® Carnation® Sweetened Condensed Milk
- 1 cup chopped walnuts
- 1 teaspoon vanilla extract *Directions*

Line an 8- or 9-inch square baking pan with foil.

Combine the morsels and sweetened condensed milk in a medium, heavy-duty saucepan. Warm over the lowest possible heat, stirring until smooth. Remove from heat; stir in the nuts and vanilla extract.

Spread evenly into the prepared baking pan. Refrigerate for 2 hours or until firm. Lift from the pan; remove the foil. Cut into 48 pieces.





## Tidings of Comfort & Joy

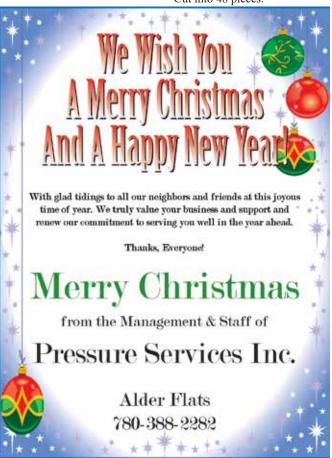
Wishing you a warm and cozy Christmas filled with family, friends and all the comforts of home. We thank you for giving us such a warm welcome here in the community and for your trust in us. Friends and neighbors like you make us feel especially grateful.

Happy Holidays! from Management & Staff at

SINOPEC DAYLIGHT ENERGY LTD.

Warburg, AB

848-2100



## A LESS TRADITIONAL YET TASTY TAKE ON A HOLIDAY DINNER

Holiday dinners vary from household to household. Some might prefer a traditional meal of turkey with all of the trimmings, while others might want to try their hands at something new. For those among the latter group, the following recipe for "Winter-Stuffed Pork Tenderloin," from Laurey Masterton's "The Fresh Honey Cookbook" (Storey Publishing), is sure to make a splash at your holiday dinner table this season.

#### Winter Fruit-Stuffed Pork Tenderloin

Serves 8

#### Ingredients

- 1/2 cup dried apricots
- 1/2 cup dried cherries
- 1/2 cup dried figs
- 2 pork tenderloins (about 3 pounds total)
- 1 teaspoon salt
- 1 teaspoon freshly ground black pepper
- 1 cup crumbled blue cheese
- 2 tablespoons extra-virgin olive oil
- 4 tablespoons butter
- 1/4 cup honey, preferably sourwood honey

#### Directions

- 1. Mince the apricots, cherries and figs by hand or in a food processor.
- 2. Slice the tenderloins lengthwise, almost all the way through. Open them up and lay them flat. Place each tenderloin on a large piece of plastic wrap. Cover with another piece of plastic wrap and pound each piece of meat with a meat tenderizer until it is about 1/2-inch thick. Remove the top piece of plastic.
- 3. Season the surface of the pork with the salt and pepper. Divide the fruit mixture in half and spread evenly on the cut surface of each tenderloin. Top each with half of the cheese. Roll up each tenderloin, using the bottom piece of plastic to help you, tucking in the fruit and cheese as you go. Tie kitchen string every 2 inches around the tenderloins, continuing to push in any fruit or cheese that may fall out.
- 4. Preheat the oven to 450 F.
- 5. Heat the oil in a large skil-

let over medium-high heat. Sear the tied tenderloins, turning as each side is browned. Be careful when searing the open side, as some fruit and cheese might fall out. You are just trying to seal in the meat juices, not trying to cook the pork all the way through.


6. Combine the butter and honey in a microwaveable bowl and microwave on high for about 20 seconds, or until the butter is melted. Drizzle the butter over the tenderloins.

- 7. Place the tenderloins on a baking sheet. Bake for 15 to 20 minutes, or until the meat reaches an internal temperature of 150 F. Remove the baking sheet and allow the tenderloins to sit for at least 10 minutes before slicing. This will keep the juices in the meat rather than all over your kitchen counter.
- 8. Snip off and discard the strings. Slice the pork into 1-inch-thick pieces and serve.





Page 42 Community Voice December 20, 2016



## GIVE THE GIFT OF INDULGENCE THIS HOLIDAY SEASON

The holiday season is rife with tradition. Families have their own unique traditions, whether it's gathering at Grandma's to enjoy a holiday meal or singing carols together around the neighborhood with friends who live nearby.

One tradition that seems to have made it into many families' holiday celebrations is indulging in delicious baked goods. Desserts are a big part of the holiday season, when many people relax restrictions on their diets to enjoy some of their favorite cookies and cakes. While such delicacies are often served at dinnertime, homemade baked goods also make great gifts come the holiday sea-

son. Whether a friend or family member is a fully devoted foodie or simply a person who loves a decadent dessert, gifting homecooked baked goods is a great way to show your loved ones just how much you appreciate them. This holiday season, give the gift of decadence by cooking up the following recipe for "Sticky Chocolate Gingerbread" courtesy of Maxine Clark's "Chocolate: Deliciously Indulgent Recipes for Chocolate Lovers" (Ryland, Peters & Small).

#### Sticky Chocolate Gingerbread Makes an 8-inch cake

#### Ingredients

- 21/3 cups dark molasses
- 6 ounces dark chocolate (60 to 70 percent cocoa solids), grated
  - 13/4 cups all-purpose flour
- 2 teaspoons ground ginger
- 5 ounces whole pieces preserved stem ginger, drained and roughly chopped
- 1 stick (8 tablespoons) unsalted butter, softened
- 1/2 cup plus 2 tablespoons dark brown sugar, sifted (to remove lumps)
  - 2 medium eggs, beaten
  - 1/2 teaspoon baking soda
  - 2 tablespoons milk, warmed
- A pinch of salt
- Extra-large crystallized ginger pieces, to scatter (optional)
- A deep 8-inch square cake pan or 8 x 6 x 3-inch oval cake pan

#### Directions

Preheat the oven to 325 F. Grease & line the base and sides of the cake pan with nonstick parchment paper.

Put the molasses in a pan and heat gently until hot, but do not allow it to boil. Remove the pan from the heat and add the chocolate. Stir until melted.

Sift the flour, ground ginger and salt together in a bowl. Add the stem ginger and toss it around in the flour until every piece is coated.

Using an electric mixer, cream the butter and sugar in a large bowl. Beat in the eggs, then the molasses and chocolate mixture and finally the flour mixture. Dissolve the baking soda in the milk and gradually beat this into the batter.

Pour into the prepared cake pan, scatter with the crystallized ginger, if using, and bake for 45 minutes. Reduce the oven temperature to 300 F and bake for another 30 minutes. (If using the oval pan, cook for about 45 minutes at the higher temperature, then about 1 hour at the lower temperature, as it will be deeper.) A metal skewer inserted into the center should come out clean. Let cool for 5 minutes in the pan, then turn out onto a wire rack and let cool completely. When cold, store in an airtight container for at least a couple of days to mature and become sticky. Don't worry if it sinks a bit in the middle - this is normal.

# Ho-Ho-Hope It's Happy!



We're all revved up to wish you a merry Christmas powered by faith, family, friendship and joy.

Big thanks to all of our valued customers for your trust in us. Merry Christmas, everyone!

From Fraser & Staff of Nitro Nut Mechancial

Sunnybrook, AB • 789-3322 • Toll free: 1-855-789-3322

## PARTY FARE SURE TO DELIGHT HOLIDAY GUESTS

What would the holidays be without entertaining? Playing host or hostess and inviting crowds of people to visit is part of what makes the season so special and memorable.

Entertaining can take on many forms from elaborate sit-down dinners featuring multiple courses to cocktail parties with passed hors d'oeuvres. Small-bite foods are perfect for holiday parties because they're portable and allow guests to take their food with them and mingle. Several appetizers enjoyed together can even be a meal.

Appetizers need a solid base onto which the culinary creation can be built. "Cornbread Blinis" offer just that. These small cornmeal "pancakes" are beautiful, sturdy hosts for the likes of thinly sliced prosciutto or smoked salmon. Enjoy these recipes, courtesy of Denise Gee's "Southern Appetizers: 60 Delectables for Gracious Get-Togethers" (Chronicle Books), and top the pancakes with "Divine Crab Spread

#### **Cornbread Blinis**

Makes 24

#### Ingredients

- 1/2 cup good quality, stoneground yellow cornmeal
- 1/2 cup all-purpose flour
- 3 tablespoons sugar
- 1 teaspoon baking powder
- 1/2 teaspoon salt
- 1/2 cup milk
- 1 egg, lightly beaten
- 4 tablespoons butter; 2 tablespoons melted
- 2 to 3 tablespoons finely chopped fresh chives or Italian flatleaf parsley, optional

#### Directions

In a medium bowl, whisk to combine the cornmeal, flour, sugar, baking powder, and salt. Whisk in the milk, beaten egg, melted butter, and chives (if using). Stir until just combined.

Heat 1 tablespoon butter in a hot skillet or griddle. When bubbling, add the batter in tablespoonfuls about 1 inch apart. cook the blinis until bubbles form on top, about 2 minutes. Flip and cook another minute or so, until lightly browned and golden. Remove them to a cooling rack and, if desired, keep warm in an oven heated to its lowest temperature. Use paper towels to wipe away crust giblets or dark-

ened grease from the pan. Repeat the proces with more butter and batter.

Store in an airtight container in the refrigerator for up to 3 days or in the freezer for up to 1 month.

#### **Divine Crab Spread**

Makes about 3 cups

#### Ingredients

- 8 ounces whipped cream cheese
- 1/4 cup heavy cream or halfand-half
- 1/4 cup freshly squeezed lemon

juice, 1/2 to 1 teaspoon lemon zest, plus thinly sliced lemon wedges for garnish.

- 2 tablespoons chopped fresh chives or finely sliced green onions, plus whole chives for garnish
- 1 to 2 tablespoons mayonnaise
- 1 teaspoon Worcestershire sauce
- 1/4 to 1/2 teaspoon salt
- 1/8 teaspoon hot sauce
- 1 pound jumbo lump crab meat, picked over for shells

#### **Directions**

In a medium bowl, combine the

cream cheese, cream, lemon juice, lemon zest, chives, mayonnaise, Worcestershire, salt, and hot sauce and stir until smooth.

Gently add the crab meat, using a rubber spatula to fold it into the cream cheese mixture until just combined. Refrigerate the dip for at least 2 hours, or up to 1 day. To preserve the freshest flavor, keep the dip in a well-sealed container surrounded by ice in a larger container. Serve it very cold, garnished with lemon wedges and whole chives.



from the Staff at Timberlind Auctions 780-542-7323

Page 44 Community Voice December 20, 2016

## Classified Ads - Call 962-9228

#### **Hall Rentals**

Lodgepole Community Hall - (780) 894-2277

#### **Business** Opportunities

JOIN THE GOLD CANYON TEAM! Your Gold Canyon Business puts you on the path to success on your own terms! Call Independent Demonstrator Jodi Cazac at 780-995-6951 for more info, or go to www.mygc.com/jcazac

#### **Services**

Best-Cistern-Septic-Solutions. Cistern and Septic Inspection, Cleaning and Repair! New Installs Available. Plastic, metal, fiberglass or concrete. We clean them all! Your cistern will be vacuumed, cleaned and sanitized with our high pressure, hot wash, sanitizing system. Reasonable Rates, Call 780-668-4306

Tired of paying HIGH prices for Installations? Floor installers with over 20 years experience in installing all types of residential flooring! Can travel anywhere

in Edmonton, Spruce Grove & Surrounding Areas! Available Weekdays & Weekends. We also offer Senior Discounts! Please Text or Call us for a FREE Estimate! 780-264-7740

#### Computers

FREE Computer Checkup - Repairs not over \$50. Get or Trade in Laptops or Desktops from \$50. Lap Screens Repair. 780-892-4993

HELPING OUT SINGLE PARENTS FREE Computer repairs or Computers for Single Parents and their Children as available. Donations Wanted of Laptops, Tablets, Smart Phones (will erase, clear data, fix or for parts) to be donated absolutely Free. 780-892-

#### Feed & Seed

1400lb Hard Core Round Bales For Sale. Alfalfa, Timothy, Brome mix. Net Wrapped. No Rain. Call Russ 780-446-7257

#### **Vehicles**

1994 Lincoln Executive, good tires, good battery, new alternator, needs some body work but runs well. Near Drayton Valley, Call 780-542-1669

2004 Ford Explorer Limited. 235,000 KM. 4.6 V8 Fully Loaded. DVD player, Sunroof, Power lock windows, seats 7, good tires, white exterior, black interior. Asking \$5,000 OBO. Call 780-967-0200

#### Miscellaneous

For Sale - 1975 Allis Chalmers 7060 Tractor (including loader, bucket & bale fork), New Holland 357 Mix Mill, Seed Drill 12ft, Disk 10-12ft, Vesatile 10ft Self Propel Hydraulic 400 Swather. Call 780-892-2815

#### For Sale

BRAND NEW Genuine Leather Cowboy Boots, Made in USA -Brown, Size 8 1/2 D. Asking \$80. 780-907-8642

#### **Businesses** For Sale

For Sale - Unique business in Alder Flats. Operated as an ice cream shop in a 11 x 14 ft cabin. All new equipment. Cabin is on skids and to be moved. Call Elaine 780-388-0117

#### **For Rent**

Lake View Apartment for Rent in Alberta Beach, 2 bedroom, 2 bathrooms, 6 appliances, spacious layout, \$1250/month + DD same + utilities. Call 780-995-2231

2 Bedroom on 3rd floor with Balcony available in Entwistle immediately, large, clean, in an adult building ONLY. Cats allowed, must have good credit. \$795 includes heat, water & parking, DD \$300. lvka 780-807-1300 or jakovljevicivka@yahoo.ca

Great for a Small Family or Seniors. Newly renovated townhome, 2 bedrooms, den & 1.5 bathrooms in Winfield, AB. Washer & Dryer in-suite. \$850/month. Call 403-606-6977

#### **Real Estate**



Beautiful well maintained 1040 sq. ft. 3 Bdrm. bi-level home located in Spruce Grove for sale for \$354,900. For full listing and pictures visit www.comfree.com/719763. 780-239-7941

## **Fun By The Numbers**

Here's How It Works: Sudoku puzzles are for as a 9x9 grid, broken down into nine 3x3 boxes. T a sudoku, the numbers 1 through 9 must fill ea column and box. Each number can appear only each row, column and box. You can figure out th in which the numbers will appear by using the r clues already provided in the boxes. The more n you name, the easier it gets to solve the puzzle!

3	ш
matted	Г
o solve	L
ch row,	П
once in	Ь
e order	П
numeric	L
umbers	п
	ш
No. 10	

9 8 7 2 4 5 5 6 5 9 9 1 4 4 8 6 4 3 5 9 8 1



Like puzzles? Then you'll love sudoku. This mind-bending puzzle will have you hooked from the moment you square off, so sharpen your pencil and put your sudoku savvy to the test!

# Church Directory



#### Calmar Community Baptist Church Pastor Keith Froese

Pre-service coffee time 9:45am to 10:15am Sunday Services 10:30am Wednesday Night Bible Study & Prayer 7:00pm

5402-30 St. (Cabur Harming Shoot Cell Phone (780) 721-2171



#### Victory Lutheran Church

Service Sunday 11:00a.m. Communion

1" & 3" Sundays
6 Columbia Ave. Devon
(780) 987-4257



#### Church of God Pastor Evan Baum

Sunday School 10:00nm. (Sept-June) Worship Service Sun. 11:00nm. Youth Fri. 7:00pm.

3004-49 Street. Drayton Valley Ph: 780-542-5091



#### Devon United Church

Rev. Dirk Jessen

Sundays 10:00s.m. Children's Sunday School 10:00s.m.

2 St. Cluir St., Devon (780) 987-3714 devonunitedchurch.org devonunited⊕telus.net



#### St. George's Anglican Church

Sunday 10:00s.m Holy Eucharist, Sunday School

t St. Clair St., Devon (780) 987-2464



#### Devon Alliance Church

Morning Worship 11:00a.m.

Our Pastors: Clayton Nordstrom Terry Stond & Josh Jacobs

201 Miquelan Ave W, Devan (780) 987-3100 devonalhancechurch.ca



#### St. Maria Goretti Catholic Parish

S. Maria Georgii - 8 St. Clair St. Den Saturday 5:00p.m. Our lady of Victory Parish, Thorst Sunday 9:00a m. Warpart Sayr Parish, Hoy yn. Colo Sunday 10:15a m. St. Maria Georgii - 8 St. Clair St. Den Sunday 11:30a m.

780-987-2858 Rev. James Banu Bodula,



#### Grace Lutheran Church (GNADENTHAL)

Sunday Worship 10:30a.m. Sunday School

Pastor David Melax (780) 986-3061

5 miles W of Leduc, 1 mile 8 780-986-7883 (Church)



#### Leduc Alliance Church

Sunday Worship 10:00a.m.

Community Groups Weekly 5503 Black Gold Dr. Leduc (780) 986-1055 leducalliance.org office@leducalliance.org



Pastor Matt Lyseng Sunday Worship 10:00am

4606 - 48 St. Leduc, AB (780) 986-2688 peaceleduc.webs.com



#### ST. PETER'S LUTHERAN CHURCH (LCC)

Early Worship 8:15am.
Contemporary Worship 9:45am.
Children Sunday School 9:45am.
Project Thurstby (tossis 10:00bam.
Admit Bible Studies 9:45 a 11am.
Divine Service 11:00am.
50r2 - 51 Aint. Ledine
(780) 986-2038



#### St. Paul's ANGLICAN CHURCH

10:00<sub>0.m.</sub>
Sunday Worship
Sunday School
& Nursery

4416 - 50 St., Lechic 780-986-3447 stpaulsanglican.webs.com



#### St. Michael's Catholic Church

Saturday Evening at 5:00p.m. Sunday Morning at

9:00am. & 11:00am 5105 - 45 A St. Leduc (780) 986-3253 stmichaelsleduc.com



#### ST. DAVID'S UNITED CHURCH

Sunday Service 10:30am.

4614 - 48 Street, Leduc (780) 986-2085 stdavidsleduc.com



#### Fellowship Church

Join us Sunday Morning at 10:30s.m. Coffee's on us...

4401 Rollyview Rd. Leduc (780) 986-9299 leducfellowship.ca

#### OMMUNITY 2 3 10 11 12 13 14 15 16 **EVENTS** 2016 18 19 20 21 22 23 24 25 26 27 28 29 30 31

If you are a LICENSED, NON-PROFIT ORGANIZATION, you are welcome to submit your announcement FREE of charge, space permitting. You are required to submit your non-profit number. Call (780) 962-9229. Please note that all submitted announcements will be edited to fit the 2 line limit. Deadline 12 noon Friday prior to publication (Thursdays on long weekends).

#### **FARMERS MARKETS**

DRAYTON VALLEY: Every Wed, 10:30-1:30pm at the Wellhouse Bldg (5416 Industrial Rd, Drayton Valley)

#### **BINGO**

MULHURST: Every Tuesday night, 7pm at the Mulhurst Legion CALMAR: Every Wednesday night, 7:00pm at the Calmar Legion.

#### **SOCIAL EVENTS**

**50+ YOUNG AT HEART LUNCHEON** for Parkland County Seniors. 12 Noon at Stony Plain United Church

Basement, \$7 per plate. 3rd Wed of Each Month, Sept - June. For reservations call Audrey 780-963-1782. 55+ CLUB DRAYTON VALLEY: locat-

ed in recreation center \*upstairs. Music Jams: Doors open at 1:00pm. Last Sunday of each month. Come on in and listen, 780-542-3768.

CALMAR SENIORS BUS: to West Edmonton Mall - 1st Wed. 9:30am; Seniors' Birthday Party - every 3rd Wed. 1:30pm; Meetings - every 2nd Wed of every month. 1:30pm. (780) 985-3117

**DEVON MUSIC JAM & DANCE: 4th** Wed. of each month @ 7pm, June - Sept. Lions Campground Chalet. \$5 Admission, Musicians FREE. 780-987-2093

**DEVON RECREATION: Volleyball,** Mondays 8-10 p, \$2, John Maland High School. Badminton, Fridays 7-9 pm, Robina Baker School, \$2. Hockey (Arena), Tues & Thurs, noon (children under 15 must be accompanied by an adult).

INDOOR PLAYGROUND: Mondays, 10am-12pm, Alder Flats Community Centre. Info (780) 388-3333 No fee. Pleas bring a snack for your

JAM DANCE & CARDS: 1st Fri, 7pm, Buck Creek. (780) 514-3781

"KIDS OWN WORSHIP" an hour after-school, 1st and 3rd Thursdays each month. Songs, Crafts, Snacks and FUN! No charge. Call All Saints' Anglican Church. (780)542-5048

MUSICAL JAM SESSIONS: 4th Tues, 1:00 pm at Calmar Seniors Centre. Bring your own instruments and have fun.

MUSICAL PROGRAM: every 4th Saturday at the Cloverleaf Manor, 2:30pm. Everyone welcome.

OL' TIME DANCE: 2nd Wed of every month. 7-10pm, at Telford House (4907-46st Leduc). Live music, refreshments and light lunch. \$8/ person.

PEMBINA SKATING CLUB (Evansburg Arena), offers Learn-to-Skate, CanSkate & STARSkate for all ages. Skating year runs from Sept-Mar. Call Lisa 727-2729.

ST. DAVIDS JR. CHOIR is seeking singers ages 7-13. Boys and girls are welcomed. Rehearsals in Leduc Tuesdays 3:45-5 p.m. Contact 780-432-7805.

WARBURG ARENA HOSTS FREE SHINNY HOCKEY, Sun 2:30 3:45pm & Mon /Wed 4-5:45pm, arena closures & cancellations can be heard on recorded messages, call Arena 780-848-7581

WARBURG ARENA HOSTS FREE **PUBLIC** SKATING, Sundavs 1-2:30pm & Fridays 4-5:45 pm, call arena for closure dates

WILTON PARK COMMUNITY JAM-**BOREE**: Every 4<sup>th</sup> Saturday of Every Month. Starts at 7:30pm. Phone 780-985-2478.

#### **MEETINGS**

AHS: Addiction Services provides assessment and counseling for alcohol, other drugs, tobacco and gambling in Breton on court day Wednesdays. To make an appointment, please call 780-542-3140.

Do you have a problem with alcohol & are you looking for an AA MEETING or someone to talk to? Call Toll Free 1-877-404-8100.

Drinking a Problem? There is a Solution, call AA 780-491-1043

ALDER FLATS AG SOCIETY: 3rd Wed, 7pm, Community Centre. Call (780) 388-3318 for more info.

BRETON COUNCIL MEETINGS: 2nd Tuesday of each month at 7 pm at the Council Chambers, Carolyn Strand Civic Centre. 780-696-3636.

**BRETON & DISTRICT AG SOCI-**ETY Regular Meeting  $2^{nd}$  Thurs. at 7:30pm at Hall.

CITIZENS ON PATROL: 2<sup>nd</sup> Thurs of ea mo, 7:30pm in Entwistle Seniors

**DRAYTON VALLEY BRANCH OF AL-**BERTA GENEALOGICAL SOCIETY: meets 7pm at The Wishing Well every 3<sup>rd</sup> Wed of the month. For more information call (780) 542-2787

DRAYTON VALLEY WOMEN'S IN-**STITUTE**, encouraging, educating & empowering women to improve conditions in our community, province, country & worldwide, Meetings held the last 2<sup>nd</sup> Tuesday of the month at the DV Legion Hall, 7pm. Call (780) 542-5943 for more info. New members welcome!

LEDUC MS SOCIETY COMMUNITY SUPPORT GROUP Are you diagnosed with MS and have questions? This group is for you! Meets 2<sup>nd</sup> Tuesday of month, 7-9pm at Smitty's (5004 50st.) Contact Keith 780-471-3034

MS SOCIETY DRAYTON VALLEY **COMMUNITY GROUP** meets every 1st Tuesday of the month, Sept-June from 6-8pm at Norquest College, dates TBA. Info, Terra Leslie at 1-403-346-0290.

T.O.P.S. (Take Off Pounds Sensibly) Thorsby, meeting every Monday morning 9:00am at Thorsby Fire Hall. Ph: 789-2219 for info.

T.O.P.S. (Take Off Pounds Sensibly) Devon, The meetings are held on Wed. at 9:30 am at Riverside Baptist Church, 2 Saskatchewan Dr., Devon. Contact Brenda at 987-9113 for info.

Winfield Legion Branch 236: Meetings every 2<sup>nd</sup> Tues. Contact Secretary Treasurer Shelly Oulton 696-3600 or Alfred Farmer 696-2006

#### YOUR COMMUNITY

Dental Health: Visit the dental hygienist with your toddler. Children 15-24 mos of age are encouraged to have this Free Toddler Mouth Check. For info, contact the Thorsby Health Centre at 789-4800.

Come join GIRL GUIDES OF CANA-DA, 1st Pipestone Sparks/Brownies/ Guides Rainbow Unit. For more info call Jenny 387-3544 (anytime) or Teresa 901-3817 (evenings)

Meals on Wheels: Call Deanne Young, Director FCSS 696-3636

Thorsby Well Child & Immunization Clinic, every 1st & 3rd Thurs. of the month. Contact Thorsby Public Health Center for appointment. 789-4800.

Warburg Well Baby & Immunization Clinic, by appointment only, 2<sup>nd</sup> Wed of month, Cloverleaf Manor. Thorsby Health Unit 789-4800.





Giving you our best is the least we can do! WARBURG www.martineg.com

848-7777



## **SERVICE DIRECTORY**

THIS SPACE
RESERVED
FOR YOU!



THIS SPACE
RESERVED
FOR YOU!



Water well drilling and service Family owned Business Serving Alberta since 1917

We can install a water well with a permanent water supply for as little as \$150/month OAC

Never run out of water again!

5 year workmanship warranty

- 3 Convenient ways to pay • Visa
- Mastercard
   We now offer full financing

Stop in at our office 4405 - 50 Street, Stony Plain 780-963-1282 admin@summersdrilling.com THIS SPACE
RESERVED
FOR YOU!



- Construction & Septic Installation
- Environmental Wastewater Disposal
- Site Design & Evaluation
- Power, Water & Basement Excavation
- Trackhoe, Backhoe, Bobcat & Dump Truck

For All Your Excavation Needs

Call Dan 780-991-4484 Reid 780-909-01

PEMBINA CONCRETE

Manufacturers of ONE PIECE SEPTIC & HOLDING TANKS

\* Water Cisterns \* Field Systems \* Pumps and Accessories \* Sumps



DELIVERED TO YOUR SITE

1-800-661-3047 780-727-2702

PembinaConcrete.com

BOX 123, Entwistle, T0E 0S0

THIS SPACE
RESERVED
FOR YOU!

PRESSURE SERVICES INC.

Box 132, Alder Flats, AB TOC OAO BUS: 388-2282 CELL: 542-0444

\*Pressure Vacuum Transfer & Picker Trucks\* \* Full Line of Methanol & Glycol \*

\* Serving the Oil & Gas Industry \* 24 Hours a Day, 7 Days a Week

RES: 388-0060

FAX: 388-2409

THIS SPACE
RESERVED
FOR YOU!

## **Darren Scott**

ACCOUNTING SERVICES

- \* CORPORATE & INDIVIDUAL TAX RETURNS
- \* BOOKKEEPING

4827 - 50 Ave. Breton, AB 1-866-787-5973 696-3800 Fax: 696-3946 THIS SPACE
RESERVED
FOR YOU!



Residences, Rental Properties up to a 4-Plex, Acreages, Vacant Land up to 160 Acres

Financing, Divorce, Estate Settlement, Subdivision, Insurance Claims

Don George BA, DAR / CNAREA
Real Property Appraiser & Certified Appraisal Reviewer
Coldstream Property Appraisals Inc.

CELL/WK: 780.237.1646 FAX: 780.665.7177 email: appraisals.dgeorge@gmail.com Page 48 Community Voice December 20, 2016



